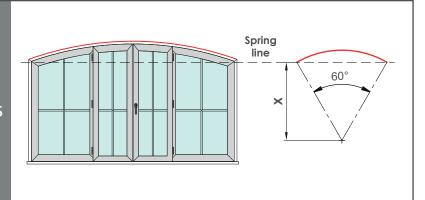
#### **SN** CURVES

#### **DATASHEET**



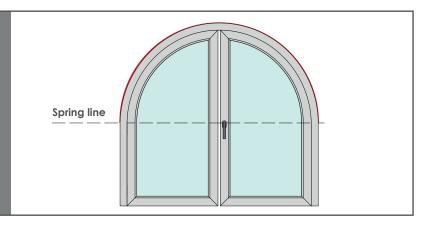
### Lowered Arch

Symmetrical ARC (circular sector) that has its center below the spring line



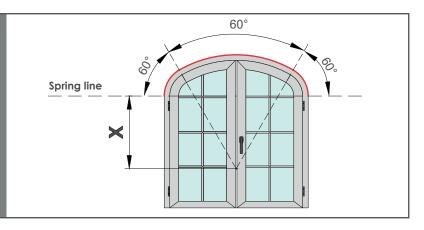
## Semicircular Arch

The **center** of the ARCH **coincides** with the spring line



# Carpanel Arch (Three-centred arch windows)

It is built with three circular sectors, 60° wide.



## Bull's-eye window

Circular window, is a type of window that has a round shape and resembles a porthole or a ship window.

